





TABLE OF CONTENTS

General Manager's Report
Message from the Chairman
Board of Governors
Standing Advisory Committees
Management Report
Shared Services
Management Staff
Balance Sheet & Income Statement
Special Purpose Balance Sheet
Special Purpose Statement of Operations



MANAGEMENT CONTACTS

Ray Evans
Edith Davis
Jannet BarnesManager, Compliance919-582-1022jbb@ncrb.org
Tim Lucas
Mike Newton Manager, Claims 919-582-1018 rmn@ncrb.org
David Sink
Vicki Godbold.Chief Administrative Officer919-645-3170.vcg@ncrb.org
Shelley Chandler
GENERAL ORGANIZATIONAL INFORMATION
NCRF Main Phone Number
Facsimile
Website Address
Physical Address

2014 ANNUAL MEETING

The annual meeting for member companies of the North Carolina Reinsurance Facility will be held October 16, 2014, at the Grandover Resort and Conference Center, Greensboro, North Carolina.

GENERAL MANAGER'S REPORT



GENERAL MANAGER

Last year's annual report contained two detailed lists, one of the Facility's goals for the coming year, and a second with many of the specific parts of what had been accomplished for the preceding year. Another year has passed and while the specifics of what we do have evolved greatly, the Facility's objectives behind the goals really do not.

Let me explain. Last year's report contained a number of goals which revolved around: providing information to whomever needs it accurately and in real time; moving all aspects of our operations into an electronic environment; continuing to manage the money and investments generated by operations effectively; maintaining adequate rates, recoupments and allowances; and managing an efficient compliance program. This is not very different from our planned agenda for the year prior. And, they are not very different from what I will report on this year.

But, for the year of this report, the details are much different. If we look at the basic areas of what we do, the electronic environment, effective operations and enhanced customer experience, there are some major changes involving a great deal of sophisticated activity. Our electronic environment changed in a number of ways. First, we upgraded our desktop operating system to Windows 7 as changing security needs required a more robust platform. For the server environment used in our work it was necessary to upgrade the operating system to Windows Server 2012. This last piece was extremely complex as every server had to be rebuilt and many core processing and ancillary programs had to be updated to work with the newer versions. In terms I understand this was necessary to maintain our state of the art environment.

As part of our notion of effective operations there is a mandate to operate at neither a loss nor gain. Staff and several of the Board's committees worked on the balance between rates, recoupments, loss experience and member's equity, making adjustments to recognize past experience and predict future experience so that ultimately this balance is continued. In another area of effective operations the auditing group managed by Jannet Barnes has evaluated how they audit cession and claims activity to better monitor premium and claims payments and to incorporate more statistical analysis in this process. They will, by the end of the year, have a significantly different approach to audits, with the ultimate aim of saving carriers time and effort, yet maintaining the current quality. And, lastly, we published a document for our external users with more explicit and useful details for them to take advantage of many time saving features of our system.

It is worth repeating from last year that what we do changes little, but how we do it changes a lot. None of this change happens without Edith Davis' great associates, great oversight and guidance from the Board and a lot of work from the various committees in listening and critiquing our proposals.

Ray Evans General Manager

MESSAGE FROM THE CHAIRMAN

The Facility has continued to serve the member companies, agents and consumers of North Carolina with little change over the past 41 years. Over 2013-2014, again we saw no significant changes to the function of the program, while making some necessary investments in modernization and security to promote the continued successful operations of the NCRF for years to come.

Highlights of the 2013-2014 fiscal year:

- Calendar year 2013 saw increases in cession volume, premiums and paid losses towards the end
 of year but the pace had slowed by mid-year 2014.
- Rate reviews were performed for both Other-Than-Clean Private Passenger and Commercial Auto lines of business.
- Clean Risk recoupment results have been monitored very closely and revised twice in this report period.
- The 2013-2014 operating budget is again less than 1% of the Facility annual premium. Operating expenses are under budget through June 2014.
- Our investment portfolio balance continues to decline but still exceeds \$800 million. This has been influenced by lower clean risk recoupment surcharge income, an increase in settlements due to member companies and a small rise in interest rates in the financial markets.
- Our investment manager, Wellington Management, continued to outperform its benchmarks and effectively manage our portfolio during a continued low-interest-rate environment for fixed income investments.
- 2013-2014 operational efforts focused on efficiency, security and internal controls:
 - Completed virtualization of all systems
 - Upgraded operating systems for support and security
 - o Performed Business Impact Analysis of critical processes
 - o New EDGE training tools and reference materials published
 - Continued review of the compliance processes and the design of an audit-tracking module to be implemented in the EDGE system
 - o Strengthened process documentation for training and succession planning

The NCRF staff and Board Members have been instrumental in providing direction and service to the Facility over the past year and I wish to express my appreciation for everyone's collective efforts. The consumers, agents and member companies continue to be well served by the availability of the NCRF.

Eric Stafford

GEICO Indemnity Company Chairman



BOARD OF GOVERNORS

Responsibility for management is vested in a 15-member Board of Governors. The Board includes 12 voting members, seven member insurance companies and five agents appointed by the Insurance Commissioner; two nonvoting public members appointed by the Governor; and the Insurance Commissioner, who is a member of the Board exofficio without vote. Seven meetings of the Board were held during the year, including three telephone conferences.

Agent Members	Representative
Apptd. by the Commissioner of Insurance	W. Hutson Wester, II
Apptd. by the Commissioner of Insurance	John E. Wooten, III
Auto Insurance Agents of North Carolina	Jeffrey W. Butler
Independent Insurance Agents of NC	Robert M. McVay
Independent Insurance Agents of NC	Tim Ward

Representative
Brian O'Neill
Robbie Strickland
Eric Stafford
Art Lyon
Mendi Riddle
Sylvia Kyle
Jim McCafferty

Public Members
J. David Walker, Lumberton, NC
Steven Smith, North Wilkesboro, NC

Ex-officio Member	
Wayne Goodwin, Commissioner of Insurance	

^{*} Chair

STANDING ADVISORY COMMITTEES

The Plan of Operation establishes a number of advisory committees. These committees oversee the activities of the Facility and formulate recommendations for presentation to the Board of Governors. In addition, several additional specialty advisory groups perform similar tasks for the Facility throughout the year.

AUDIT COMMITTEE	
Members	Representative
Liberty Mutual Insurance Co*	Ronald H. Robertson, Jr
NC Farm Bureau Mutual Insurance Co	Brian Top
Nationwide Mutual Insurance Co	Greg Kilburn
Pennsylvania Nat Mut Casualty Ins Co	Charles J. Uckele
State Farm Mutual Automobile Ins Co	Alan Bentley
Travelers Indemnity Co	Jennifer Baurle
Agent	Robert M. McVay

INVESTMENT COMMITTEE		
Members	Representative	
Allstate Insurance Co	Douglas Dupont	
Nationwide Mutual Insurance Co*	Joel Buck	
State Farm Mutual Automobile Ins Co	Robert Stephan	

RATING COMMITTEE	
Members	Representative
Atlantic Casualty Insurance Co*	Mark Caughron
Integon Indemnity Corporation	Brian Rogers
Nationwide Mutual Insurance Co	Jeff Register
NC Farm Bureau Mutual Insurance Co	Roger N. Batdorff
Travelers Indemnity Co	Edward A. Bosk
Agent	Tim Ward

TASK FORCE ON EXPENSE ALLOWANCES		
Members	Representative	
21st Century Insurance Co	Scott Gibson	
Allstate Insurance Co	Brian O'Neill	
Nationwide Mutual Insurance Co*	Jennifer Stanfield	
Sentry Insurance A Mutual Co	Peter Sampson	
State Farm Mutual Automobile Ins Co	Alan Bentley	
Agent	Tim Ward	

TASK FORCE ON RECOUPMENT			
Members	Representative		
Integon Indemnity Corporation	Art Lyon		
Nationwide Mutual Insurance Co	Jennifer Stanfield		
NC Farm Bureau Mutual Insurance Co	Roger N. Batdorff		
Progressive Casualty Insurance Co	Kevin McGee		
Southern Guaranty Insurance Co	Stephen H. Cone		
State Farm Mutual Automobile Ins Co*	Alan Bentley		
Agent	Robert M. McVay		

Edith T. Davis

CHIEF OPERATING OFFICER,
REINSURANCE FACILITY



MANAGEMENT REPORT

Introduction

Over 90% of the Reinsurance Facility staff have been employed here for over 10 years, many of those folks much longer. These people are key contributors to the improvements and evolution of our organization. In recent years, we have upgraded our data processing and support systems, created extensive documentation of our processes, and upgraded to a new physical location. Our focus now is on efficiency, security, and internal controls. This year we also continued to focus on enhancing the customer experience. Staff developed and published "At a Glance" EDGE training documents and an "EDGE Quick Reference Guide to Emails and Reports" on the website, designed to help member companies to prioritize various email alerts and leverage an array of reports available from the EDGE system to assist them with data reporting to the Facility. This information can be accessed under the EDGE Training tab at www.ncrb.org/ncrf/EDGE/.

Virtualization of the EDGE system was completed by the end of 2013, followed by all of the EDGE servers being upgraded to Windows 2012 to ensure continued performance, security, and support. A security audit was performed, and improvements are currently underway to further secure our data and environment. Our business continuity plan was revisited, and new business impact analyses were created and are currently under review.

Following significant efforts to document what we do for both training and succession planning purposes, we have identified opportunities to streamline certain processes and apply more attention to internal controls.

In support of this effort, an external assessment of our internal control environment has been commissioned and will take place late in the fiscal year. To increase awareness of internal controls, several specialized training sessions related to business ethics were conducted this year for all associates by university-level instructors.

During this report period, the North Carolina Reinsurance Facility was the largest residual market mechanism for automobile insurance in the United States. The Facility provides reinsurance for approximately one quarter of the automobile liability business written in North Carolina. This figure has remained notably stable since the Facility was created in 1973 and is illustrated in a chart on the following page.

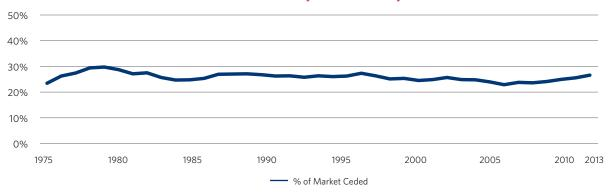
Of the total ceded exposures during this fiscal period, 75% were private passenger "clean risks," and 23% were private passenger "other-than-clean" risks, consistent with the previous fiscal year. The remaining 2% of ceded exposures were commercial auto risks.

As of June of 2014, approximately 1.2 million policies were in force—98% were private passenger non-fleet policies, and 2% were all other policies—generating over 30 million transactions annually. Overall, total cession notice volume is about 5% higher than the same period last year.

Finally, written premium for the fiscal year ending September 2014 is projected to exceed \$850 million, which is approximately 3.5% higher than the previous fiscal year.







Rates and Forms

In 2014, the Rate Bureau filed a private passenger automobile rate review and did not propose any changes in rates. As a result, there were no rate changes this year for private passenger auto clean risks ceded to the Facility.

The Facility performed a rate review for "other-than-clean" risks but did not file any rate level changes in 2014, so rates also remained the same for those risks throughout this year.

For the commercial auto business, the Facility performed an annual rate review in 2013 but did not file any rate level changes, so rates remained the same this year for commercial auto as well. In September, following the 2014 annual review, the Facility filed revised basic limits premium rates for liability insurance for trucks, tractors, and trailers, private passenger types not eligible for rating under the North Carolina Personal Automobile Manual, and zone rated classes and revised bodily injury and property damage increased limits factors. The various rate level changes averaged +13.8% over the rates previously in effect and will apply to all new and renewal policies becoming effective on and after March 1, 2015.

As a result of a revision to the General Statutes amending the weight limitation for private passenger automobiles from 10,000 lbs. to 14,000 lbs., the Facility filed a revision to the North Carolina Reinsurance Facility Commercial Auto Manual which became applicable to all new and renewal policies written to become effective on or after January 1, 2014.

Clean Risk Recoupment

North Carolina law requires carriers to "take all comers" on automobile liability insurance, and carriers can cede to the Facility the risks they choose not to insure voluntarily. While the Facility establishes actuarially sound rates for "other-than-clean" risks (except that no profit is included), the rates for "clean risks" are statutorily capped at the voluntary rate level, which is inadequate to pay the losses and expenses of the clean risks ceded to the Facility. The shortfall between what this group pays and what it should pay is made up through the statutorily authorized clean risk recoupment surcharge applied to the liability premiums of all private passenger non-fleet policies.

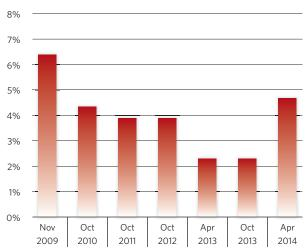
Recoupment surcharges are reviewed at least annually and adjusted as deemed appropriate and necessary. Effective October 1, 2013, the Board of Governors implemented a clean risk recoupment surcharge of 2.25% (before inclusion of agent compensation). This surcharge percentage was

equal to the percentage implemented in the prior period and continued to reflect the application of a significant portion of the Facility's members' equity balance as an offset against the indicated clean risk shortfall.

In December 2013, the Board of Governors authorized an increase to the full indicated clean risk recoupment surcharge of 4.67% (before inclusion of agent compensation) to be applicable to all new and renewal private passenger policies becoming effective on and after April 1, 2014, through September 30, 2014. For the current fiscal year through June 2014, income from clean risk surcharges has generated approximately \$74 million.

In June 2014, the Board of Governors authorized a new clean risk recoupment surcharge of 4.86% (before inclusion of agent compensation), which will be applicable to all new and renewal private passenger policies becoming effective on and after October 1, 2014, through September 30, 2015.

Clean Risk Recoupment Surcharges



Operating Results

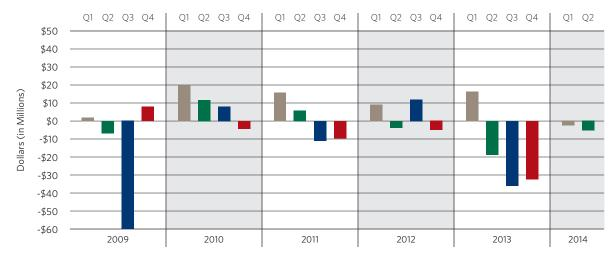
The Facility had realized operating losses in all three quarters for the fiscal year through June 30, 2014. Written premiums increased, but increases in incurred losses and significant decreases in recoupment income generated net losses for this period. As a result of the operating losses, the members' equity balance decreased from \$52.5 million in September 2013 to \$12.6 million in June 2014.

While the operating results from 2009 to 2014 appear to be volatile, the largest swings in the third quarter of 2009 and in 2013 have simple explanations. During 2009, changes were made to the Facility's financial statements in an effort to present the Facility's financials in a manner more comparable to the presentation used by its member companies. In the quarter ended September 2009, accounts for Premiums Escrowed and Premium Refund Liability were created as a result of the Rate Bureau auto rate cases and Other-Than-Temporarily-Impaired Investment Assets were introduced for the first time in the statements. Together these accounts contributed approximately \$50 million to the operating loss for that guarter. The experience for 2010, 2011 and 2012 was reasonably stable. For 2013, the losses were generated by a planned rebalancing of members' equity as a result of the earlier more stable and consistent years' experience. The Facility continues to operate with a budget that totals less than 1% of the annual written premium volume of the Facility.

Compliance Activity

More than 100 member company groups report to the Facility, and each is reviewed at least annually. Our compliance staff's focus is on compliance with statutes, rules, and regulations, as well as eligibility for ceded coverage and reimbursement, as part of our responsibility to ensure that the Facility collects the right premium and pays the right losses. In the various types of audits

Net Results of Operations (After Recoupments)



performed by the compliance staff, member company files are reviewed for, among other items, proper reporting of premiums and losses, claims handling, proper application of underwriting rules, eligibility, experience modification rating, and recoupment. The compliance staff also performs audits on non-ceding companies to ensure that recoupment amounts are correctly determined and collected. This year, the compliance team also worked on designing more detailed audit reporting to be incorporated into an audit-tracking module of the EDGE system to further increase the timeliness and efficiency of the audits.

Legislative Changes

The Facility was created by the Legislature in 1973 and replaced an Assigned Risk Auto Plan. At that time, a perceived stigma of being included in a bad risk pool existed, so this new mechanism enabled drivers to select the company of their choice. The legislature has since made alterations over time to address changing conditions in the marketplace.

During the 2014 legislative short session, no proposals were introduced which would have changed the way risks are ceded to the Facility. While the Facility does not lobby for or against any idea or position, the Facility is often called upon to provide information to various groups that wish to study these complex matters. Throughout the year, Facility staff and counsel met with interested parties and provided information to various legislative, media, and industry groups.

Conclusion

We are pleased with the expanded level of engagement from our staff over the past year and look forward to developing newer and more innovative ways to manage the business of the Facility and serving the member companies and the policyholders of North Carolina. The guidance and support we receive from the Board of Governors, committees, counsel, and advisors make this possible.

Edith Davis

Chief Operating Officer, Reinsurance Facility



SHARED SERVICES

Finance

Investments

The net operating results over the most recent quarters have necessitated distributions from the Facility's investment account to satisfy the Facility's obligations to member companies. The distributions contributed to the decrease in the Facility's investment account as the book value of the portfolio has decreased from approximately \$830 million 12 months ago to \$783 million as of June 30, 2014. As of that date, the market value of the account stood at \$814 million, representing net unrealized gains of \$31 million. Despite the distributions and the volatility of interest rates over the past year, the portfolio returned 3.71% for the twelve months ending June 30, 2014, outperforming the benchmark by 37 basis points during that period.

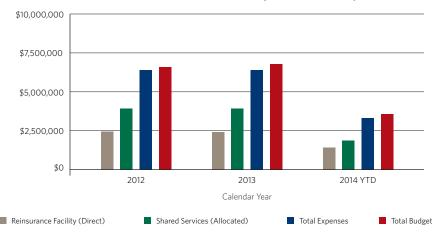
Based on accounting practices adopted and approved by the Board in 2009 following the financial crisis, the Facility recorded investment impairments of \$10.2 million at the end of the fiscal year ending September 30, 2013. At the conclusion of the most recent audit, Ernst & Young informed the Facility of more recent guidance related to recording impairments for fixed income investments, and the Board approved the current practice in July of this year. The more current methodology should minimize the impact on the financial results from market value fluctuations of securities the Facility intends to hold in its portfolio.

Net Operating Results and Administrative Expenses

The net operating loss of the Facility totaled \$39.9 million for the fiscal year to date at June 30, 2014. Those results reduced the Members' Equity to \$12.6 million, which consists of \$11.4 million private passenger business and \$1.2 million other than private passenger. Less-than-full-indicated clean risk recoupments and higher incurred losses were major contributors to the operating losses sustained over the past three quarters. Full indicated clean risk surcharge percentages became effective April 2014, which should improve net operating results compared to recent periods.

The Facility's administrative expenses totaled \$6.3 million during calendar year 2013, which represented a decrease of 1% from the previous year and 93% of the approved budget for the respective period. As noted in prior reports, the total expenses of the Facility are comprised of the direct costs related to specific activities of the Facility as well as allocated expenses of the departments whose services are shared with the Rate Bureau and Insurance Guaranty Association. The table and chart on this page show a summary of the direct and allocated expenses for the prior two years and the first half of 2014. Included in the expenses are external support and development costs related to the EDGE system. During 2013, these system costs approximated \$400,000—down about 25% from these outside services expenses in 2012. The IT staff has been increased during 2014, resulting in less outside expense related to supporting and maintaining the system.

North Carolina Reinsurance Facility Administrative Expenses



Administrative Expenses	2012	2013	Thru June 2014
Reinsurance Facility (Direct)	\$ 2,466,313	\$ 2,422,473	\$ 1,429,836
Shared Services (Allocated)	3,937,527	3,916,860	1,878,418
Total Expenses	\$ 6,403,840	\$ 6,339,333	\$ 3,308,254
Total Budget	\$ 6,580,732	\$ 6,789,173	\$ 3,543,573

Ernst & Young met with the Facility's Audit Committee on February 20, 2014, and presented the audited financial statements for the year ending September 30, 2013, as well as the required communications to the Committee. Ernst & Young issued an unqualified opinion on the special purpose financial statements, noting there were no misstatements or internal control weaknesses identified during the audit and that the significant accounting policies had been consistently applied during the current year.

Information Services

The Information Services (IS) Department is responsible for Information Technology as well as Process Documentation. We strive to provide quality software solutions to our customers and provide safe, secure, efficient technology solutions for our internal staff.

The Information Technology group continues to focus on keeping our technology current and appropriate as well as managing ever-increasing risks from the outside. A third-party company

was commissioned in 2013 and completed a security audit of our environment in early 2014. In 2014 and 2015, effort will be spent working through the remediation plan that will help improve and ensure the security of our environment. All of the remaining Microsoft server operating systems and databases are currently undergoing upgrades to maintain support and security; this effort will extend into 2015. Additionally, all custom software applications are being enhanced for improved compatibility with multiple versions of Microsoft's browser Internet Explorer to ensure that member companies have a satisfactory experience interacting with us electronically.

In 2013, we began an organization-wide effort to revisit our processes and systems for business continuity planning and disaster recovery. In the first half of 2014, we focused our efforts on revisiting our Business Impact Analysis, which is an effort to reevaluate the business needs surrounding how long processes and systems can be interrupted during a business interruption or disaster, as well as how much data can be lost. In the second half of the year and into 2015, we will focus on re-defining solutions for recovery of technology (Disaster Recovery) and physical space, as well as ensuring workaround processes are in place until standard operations are back up and running.

In addition to technical changes in our environment, we are implementing an education awareness program in our organization to ensure that all associates understand their role and responsibilities regarding security. We are also increasing the education of our internal IT staff so that they are also well equipped to advise and remediate any new needs or security concerns.

As part of our risk management effort, we are continuing to implement ongoing Internal Controls to protect the organization. We regularly evaluate and audit areas such as segregation of duties, rights access, and other control areas to ensure we are doing everything we can to secure our environment.

Human Resources

Our Human Resources is the strategic and comprehensive approach committed to our Organization's most valued assets—our people. Administrative Services provide a secure and comfortable work environment along with mail services and receptionist services.

On-site training this year consisted of 22 fitness classes, four wellness seminars, 30 Wellness lunch-n-learns, and six professional development and four financial workshops.

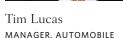
Our Wellness Program includes:

- WeightWatchers at Work,
- a partnership with WakeMed Hospital,
- a partnership with the Performance Athletic Center,
- a partnership with the NC Prevention Partners,
- annual participation in the Wellness Council of America's (WELCOA) Step-By-Step program of walking 10k steps a day,
- flu shots provided for associates on-site, and
- certification in First Aid, CPR, and AED for a third of our workforce through the American Red Cross.

Community Service involvement by our associates this year included St. Jude Children's Research Hospital, the United Way, and the NC Food Bank.

NCRF MANAGEMENT STAFF







Mike Newton manager, claims



Jannet Barnes
MANAGER, COMPLIANCE

NCRF SHARED SERVICES



Vicki Godbold
CHIEF ADMINISTRATIVE
OFFICER



David Sink CHIEF FINANCIAL OFFICER



Shelley Chandler CHIEF INFORMATION OFFICER



BALANCE SHEET		
As of		
	June 30, 2014	June 30, 2013
Assets		
Cash (Checking Account)	\$ 887,112	\$ 478,701
Cash Restricted (Including Escrow)	-	-
Investments	782,855,355	829,778,284
Accounts Receivable	16,089,917	8,628,172
Accrued Interest Receivable	4,865,626	5,955,025
Other Assets	92	92
Total Assets	\$ 804,698,102	\$ 844,840,274
Liabilities & Members' Equity		
Accounts Payable	\$ 27,937,480	\$ 31,259,748
Loss Reserves	509,126,142	481,899,949
Unearned Premium Reserves	254,901,646	243,533,227
Provision for Premium Refunds	-	-
Other Liabilities	136,422	112,843
Total Liabilities	\$ 792,101,690	\$ 756,805,767
Members' Equity	12,596,412	88,034,507
Total Liabilities & Members' Equity	\$ 804,698,102	\$ 844,840,274

INCOME STATEMENT		
Fiscal Year through		
	June 30, 2014	June 30, 2013
Income		
Earned Premiums	\$ 631,287,951	\$ 601,033,518
Clean Risk Recoupment	73,561,268	76,790,490
Investment Income	22,445,331	25,337,174
Membership Fee Income	54,500	54,500
Other Income	122,854	191,816
Total Income	\$ 727,471,904	\$ 703,407,498
Expenses		
Losses Incurred	\$ 528,205,761	\$ 486,705,693
Ceding & Claims Expenses	234,147,682	219,349,924
Premiums Escrowed	-	-
Salaries & Administration Expenses	1,740,904	1,663,365
Outside Services Expenses	1,927,567	1,936,039
Other Operating Expenses	1,318,211	1,262,366
Total Expenses	\$ 767,340,125	\$ 710,917,387
Net Income/(Loss)	\$ (39,868,221)	\$ (7,509,889)
Before Loss Recoupments		
Loss Recoupments	(44)	(961)
Net Income/(Loss)	\$ (39,868,265)	\$ (7,510,850)
After Loss Recoupments		

Year Ending				
	Sept 30, 2013	Sept 30, 2012		
Assets				
Cash and Short-Term Investments	\$ 22,577,114	\$ 29,623,347		
Long-Term Investments, at Amortized Cost	771,247,045	785,544,639		
Accrued Interest Receivable	5,286,638	5,821,588		
Settlements Receivable From Member Companies:	13,182,553	19,893,882		
Total Assets	\$ 812,293,350	\$ 840,883,456		
Liabilities & Members' Equity				
Loss and Loss Adjustment Expense Reserves:				
• In Course of Settlement	\$ 375,415,187	\$ 374,598,420		
• Incurred But Not Reported	111,927,054	118,085,233		
Total Loss and Loss Adjustment Expense Reserves	487,342,241	492,683,653		
Unearned Premium Reserves	254,605,083	238,248,563		
Advanced Clean Risk Subsidies	735,950	2,633,083		
Settlements Payable to Member Companies	17,739,099	14,281,890		
Other Liabilities	142,249	123,994		
Total Liabilities	\$ 760,564,622	\$ 747,971,18 3		
Commitments and Contingencies				
Members' Equity	51,728,728	92,912,273		
Total Liabilities and Members' Equity	\$ 812,293,350	\$ 840,883,456		

Net Operating Income (Loss)	\$ (41,182,569)	\$ 7,964,26
Total Other Income — Net	\$ 15,849,061	\$ 38,676,74
Other Miscellaneous Expense	(2,122)	(8,873
General and Administrative Expense	(5,353,638)	(5,403,612
Membership Fees	55,000	54,10
Late Premium Charges and Penalties	150,199	191,04
Other-Than-Temporary Impairments	(3,302,260)	15,442,47
Net Realized Investment Gains Including		
Net Investment Income	\$ 24,301,882	\$ 28,401,61
Other Income (Expense):		
Net Underwriting Loss	\$ (57,031,630)	\$ (30,712,483
Total Underwriting Expenses	\$ 961,236,691	\$ 918,343,67
Claims Expense Allowances	89,101,782	92,359,88
Ceding Expense Allowances	209,434,949	194,687,32
Losses Incurred	\$ 662,699,960	\$ 631,296,46
Total Underwriting Income	\$ 904,205,061	\$ 887,631,19
Clean Risk Subsidies Reported	96,892,669	120,008,65
Premiums Earned	\$ 807,312,392	\$ 767,622,54
	Sept 30, 2013	Sept 30, 20
Year Ending		
SPECIAL PURPOSE STATEMENT OF O		



2910 Sumner Blvd. Raleigh, NC 27616 www.ncrb.org/ncrf